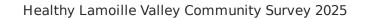
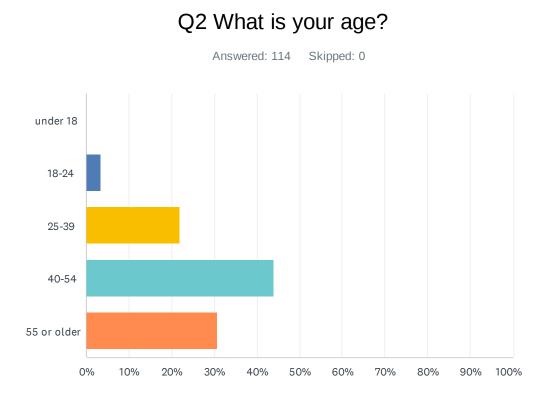
Q1 What town do you live in?

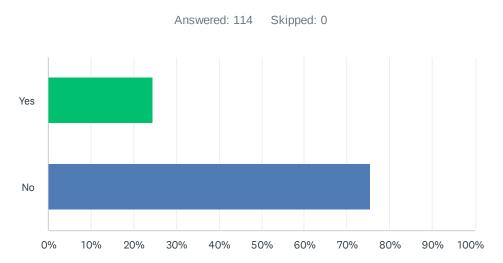
ANSWER CHOICES	RESPONSES	
Belvidere	0.88%	1
Cambridge	2.63%	3
Craftsbury	1.75%	2
Eden	4.39%	5
Elmore	4.39%	5
Greensboro	0.88%	1
Hardwick	11.40%	13
Hyde Park	5.26%	6
Jeffersonville	5.26%	6
Johnson	14.04%	16
Morristown	21.93%	25
Stannard	0.88%	1
Stowe	9.65%	11
Waterville	4.39%	5
Wolcott	7.02%	8
Woodbury	2.63%	3
Other (please specify)	2.63%	3
TOTAL	1	14





ANSWER CHOICES	RESPONSES	
under 18	0.00%	0
18-24	3.51%	4
25-39	21.93%	25
40-54	43.86%	50
55 or older	30.70%	35
TOTAL	1	114

Q3 Are you a parent/caregiver of a youth in grades 6-12?



ANSWER CHOICES	RESPONSES	
Yes	24.56%	28
No	75.44%	86
TOTAL		114

Q4 How much of a problem is underage use of the following substances in your community?

	NOT A PROBLEM	A MINOR PROBLEM	A BIG PROBLEM	DON'T KNOW	TOTAL
Tobacco (combustible and smokeless)	8.85% 10	33.63% 38	20.35% 23	37.17% 42	113
Vaping/E-Cigarettes (tobacco & marijuana/cannabis)	3.51% 4	19.30% 22	49.12% 56	28.07% 32	114
Marijuana/Cannabis	4.39% 5	30.70% 35	35.09% 40	29.82% 34	114
Alcohol	2.63% 3	26.32% 30	44.74% 51	26.32% 30	114
Prescription Drugs (such as codeine, Vicodin, OxyContin, Hydrocodone, Percocet, Adderall or Ritalin)	6.14% 7	15.79% 18	28.07% 32	50.00% 57	114
Other Drugs (such as cocaine, heroin, xylazine, methamphetamine, inhalants, MDMA, hallucinogens)	7.89% 9	16.67% 19	29.82% 34	45.61% 52	114

Q5 How much do the following factors lead to underage drinking?

	NONE	A LITTLE	SOME	A LOT	DON'T KNOW	TOTAL
Families and parents/caregivers allow youth to drink.	2.63% 3	10.53% 12	26.32% 30	52.63% 60	7.89% 9	114
Parents/caregivers don't talk to their kids about the risks of underage drinking.	0.88% 1	4.39% 5	27.19% 31	59.65% 68	7.89% 9	114
Underage drinking is viewed by adults as a rite of passage.	2.63% 3	10.53% 12	28.07% 32	50.88% 58	7.89% 9	114
Youth do not have clear purpose or goals.	2.63% 3	10.53% 12	44.74% 51	34.21% 39	7.89% 9	114
There aren't serious consequences for underage drinking.	5.26% 6	16.67% 19	31.58% 36	35.96% 41	10.53% 12	114
There's a lot of advertising for alcohol in the community and in stores.	6.14% 7	23.68% 27	38.60% 44	27.19% 31	4.39% 5	114
Alcohol is available and promoted at community events.	13.16% 15	23.68% 27	29.82% 34	24.56% 28	8.77% 10	114
Adults are unaware of legal and financial penalties for providing alcohol to minors.	10.53% 12	27.19% 31	35.09% 40	15.79% 18	11.40% 13	114

Q6 How much do the following factors lead to underage marijuana/cannabis use?

	NONE	A LITTLE	SOME	A LOT	DON'T KNOW	TOTAL
Adults accept or tolerate youth using marijuana/cannabis.	0.88% 1	14.91% 17	30.70% 35	47.37% 54	6.14% 7	114
Adults do not know that it is illegal for youth under 21 to use marijuana/cannabis.	28.07% 32	20.18% 23	25.44% 29	14.91% 17	11.40% 13	114
Youth believe it is legal for them to use marijuana/cannabis.	16.67% 19	20.18% 23	31.58% 36	19.30% 22	12.28% 14	114
Youth do not have clear purpose or goals.	4.39% 5	15.79% 18	37.72% 43	33.33% 38	8.77% 10	114
Parents/caregivers don't talk to their kids about the risks of underage marijuana/cannabis use.	0.88% 1	7.08% 8	38.94% 44	39.82% 45	13.27% 15	113
Adults do not know about the health risks of underage marijuana/cannabis use.	3.51% 4	13.16% 15	35.96% 41	34.21% 39	13.16% 15	114
It's easy for youth to get marijuana/cannabis.	3.54% 4	5.31% 6	21.24% 24	54.87% 62	15.04% 17	113

Q7 How much do the following factors lead to other underage substance use?

	NONE	A LITTLE	SOME	A LOT	DON'T KNOW	TOTAL
There's a lot of advertising for vaping products in the community and	8.77%	14.04%	35.09%	32.46%	9.65%	
in stores.	10	16	40	37	11	114
It's easy for youth to get vaping products.	2.63%	7.89%	27.19%	41.23%	21.05%	
	3	9	31	47	24	114
Flavored vaping products are very appealing to youth.	1.75%	4.39%	22.81%	64.91%	6.14%	
	2	5	26	74	7	114
It's easy for youth to get prescription medications that were not	1.75%	11.40%	32.46%	14.91%	39.47%	
prescribed to them.	2	13	37	17	45	114
It's easy for youth to get drugs other than alcohol or	0.88%	11.40%	28.07%	24.56%	35.09%	
marijuana/cannabis.	1	13	32	28	40	114
There are no substance-free parks and youth-friendly public spaces	21.93%	21.05%	21.05%	10.53%	25.44%	
in my community.	25	24	24	12	29	114

Q8 How much you agree or disagree with each of the following statements about community prevention strategies?

	STRONGLY AGREE	AGREE	DISAGREE	STRONG DISAGREE	DON'T KNOW	TOTAL
There are programs in my community that are working to prevent alcohol and drug misuse.	14.91% 17	56.14% 64	6.14% 7	1.75% 2	21.05% 24	114
It is easy to find and access substance use counseling in or near my community.	11.40% 13	44.74% 51	23.68% 27	2.63% 3	17.54% 20	114
My community is a supportive place for people who are in recovery from substance use disorder.	12.28% 14	44.74% 51	23.68% 27	0.00% 0	19.30% 22	114
My community cares about youth.	26.32% 30	56.14% 64	8.77% 10	0.00% 0	8.77% 10	114
My community has safe, substance-free spaces for youth.	5.31% 6	41.59% 47	21.24% 24	6.19% 7	25.66% 29	113
I support using town tax dollars to fund substance use prevention programs for youth.	25.66% 29	52.21% 59	11.50% 13	3.54% 4	7.08% 8	113
I believe enforcement of laws that prevent underage substance use should be a priority.	23.68% 27	49.12% 56	14.91% 17	7.02% 8	5.26% 6	114

Q9 How much you agree or disagree with each of the following statements about community policy?

	STRONGLY AGREE	AGREE	DISAGREE	STRONG DISAGREE	DON'T KNOW	TOTAL
I would support a policy that creates substance-free public places such as parks, beaches, and sports fields in my community.	38.60% 44	50.00% 57	6.14% 7	2.63% 3	2.63% 3	114
I would support a policy that restricts the number of alcohol retailers in my community.	19.30% 22	31.58% 36	28.95% 33	13.16% 15	7.02% 8	114
I would support a policy that restricts the number of marijuana/cannabis retailers in my community.	33.33% 38	26.32% 30	21.93% 25	12.28% 14	6.14% 7	114
I think my town should have a health and wellness committee.	27.19% 31	52.63% 60	5.26% 6	3.51% 4	11.40% 13	114